RVIT 15-60/RVIT 15-120i RVITs



RVIT's are DC operated noncontact rotary transducers. The RVIT proprietary design incorporates a set of four printed circuit coils and a light-weight aluminum spoiler to achieve superior response while maintaining a low moment of inertia. During operation, the light weight spoiler rotates with the transducer shaft, differentially altering the inductance of the printed circuit planar coils. The resulting unbalance is precisely measured using a patented autoplex circuit. This signal is then converted to a linear DC output voltage or current proportional to the angle of the rotor shaft. The digital circuit is extremely resistant to environmental disturbances and provides outputs compatible for use with most analog position feedback systems.

For original equipment manufacturers, purchasing large quantities, a pulse width modulated digital output can be supplied as a special configuration. Other specialized options for volume applications include, regulated single or bipolar excitation, extended operating ranges, and custom uni-polar and bi-polar calibration scaling.

RVIT 15's are available with a choice of standard size 15 servo/syncro mounting or optional four hole flange mount. A shaft seal is supplied with flange mount for applications where protection from hostile environmental conditions are required. RVITs offer wide operating temperature range, infinite resolution, and a virtually infinite cycle life.

RVIT 15-60 and RVIT 15-120i rotary

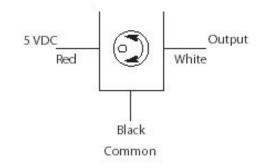
transducers are available in a variety of versions which provide a range of supply and output configurations. Calibrated outputs of ±3 VDC and 4-20 mA offer ideal flexibility for specialized OEM designs where unique power supply and interfacing requirements exist. Other specialized ranges, internal regulation and custom calibrated outputs are available for special order.

The standard RVIT 15-60 transducer emulates a potentiometer in that the output voltage is ratiometric to the input voltage, within the limits of the supply specification. In addition, the noncontact design of the RVIT provides virtually infinite rotational life and extremely high accuracy of ±0.25% FS.

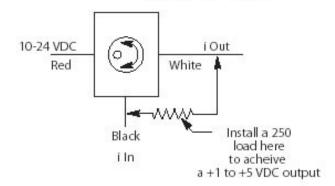


wiring

RVIT-15-60



RVIT-15-120i



RVIT 15-60/RVIT 15-120i RVITs



SpecificationsRVIT 15-60

Full Range Input Voltage (nom) Scale Factor Output Voltage (nom) Input Current

Output Current
Output Impedance
Frequency Response
Linearity Error

Non-repeatability & Hysteresis Storage Temperature Range Operating Temperature Range Temperature Coefficient of FS

Lead Wires Torque Weight Mounting Bearings Shaft Diameter

Axial Shaft Bearing Load Capacity
Radial Shaft Bearing Load Capability

Housing Material

+/- 60°

+5 VDC (4.0 to 5.5)

0.050 V/° (@ 5.0 Volts input)

+/- 3VDC (@ ±60°)

14 mA 5 mA <1 Ohms

25 Hz @ -3dB +/- 0.25% of full scale output

0.1% of full scale output maximum -67° fo 250° f (-55° to 125°C) -13° fo 185° f (-25° C to 85°C)

+/-0.02%/F° (0.04%°C)

26 AWG, PVC jacket, 3-4 wire, minimum 12" long

0.12 in-oz 2.47 oz

Size 15 servo or flange mount BU-ORD

Matched and Preloaded ABEC 3

3/16 in (4.76 mm) 10 lbs (4.54 kg) 10 lbs (4.54 kg) Aluminum **RVIT 15-120i**

0 to 120°

10-28 VDC (not to exceed 30)

0.133 mA/°

+1 to +5 VDC (with 250 Ohm load)

41 mA 4-20 mA <250 Ohms 25 Hz @ -3 dB

25 Hz @ -3 dB +/- 0.25% of full scale output 0.1% of full scale output maximum -67 °F to 250 °F (-55 °C to 125 °C) -13 °F to 185 °F (-25 °C to 85 °C)

+/-0.02%/F° (0.04%°C)

26 AWG, PVC jacket, 3-4 wire, minimum 12" long

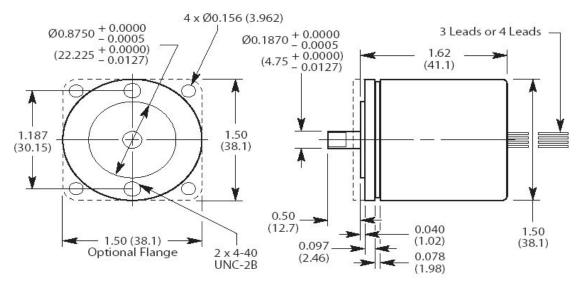
0.12 in-oz 2.47 oz

Size 15 servo or flange mount BU-ORD

Matched and Preloaded ABEC 3

3/16 in (4.76 mm) 10 lbs (4.54 kg) 10 lbs (4.54 kg) Aluminum

dimensions



The information in this sheet has been carefully reviewed and is believed to be accurate; however, no responsibility is assumed for inaccuracies. Furthermore, this information does not convey to the purchaser of such devices any license under the patent rights to the manufacturer. Measurement Specialties, Inc. reserves the right to make changes without further notice to any product herein. Measurement Specialties, Inc. makes no warranty, representation or guarantee regarding the suitability of its product for any particular purpose, nor does Measurement Specialties, Inc. assume any liability arising out of the application or use of any product or circuit and specifically disclaims any and all liability, including without limitation consequential or incidental damages. Typical parameters can and do vary in different applications. All operating parameters must be validated for each customer application by customer's technical experts. Measurement Specialties, Inc. does not convey any license under its patent rights or the rights of others.

ordering information

Specify by Model Number

R-Flex coupler available separately

